

:

:

FIG. I

where string string string and where the string str

+ ~

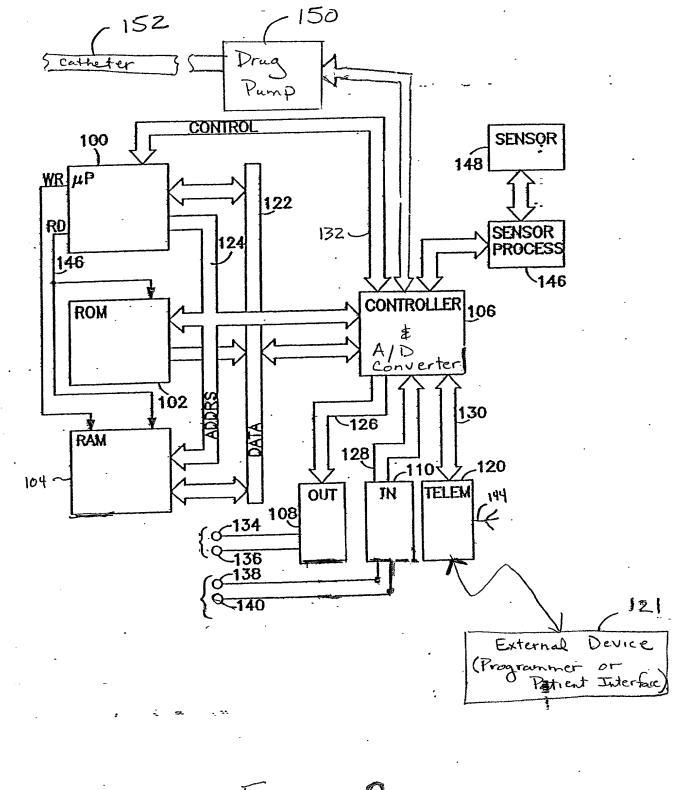
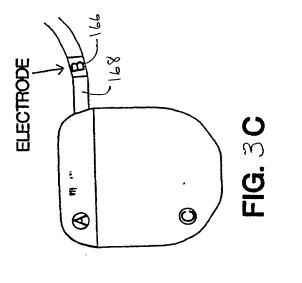
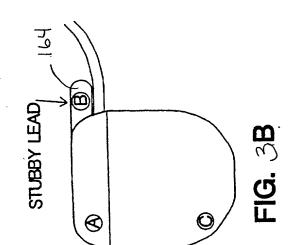


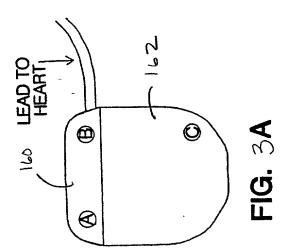
Figure 2

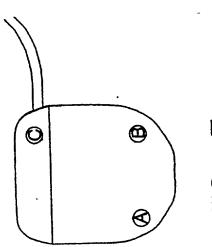
How King and the set of the set o

i .









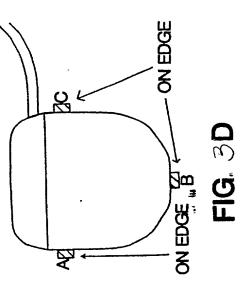
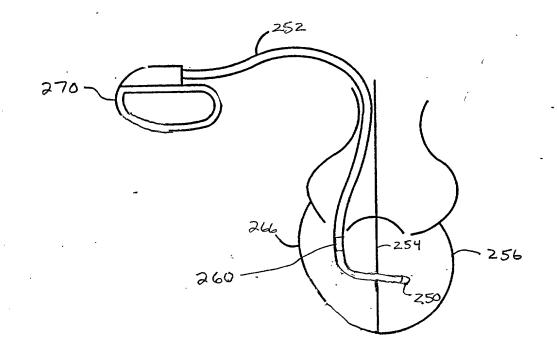


FIG. GE

and the second s

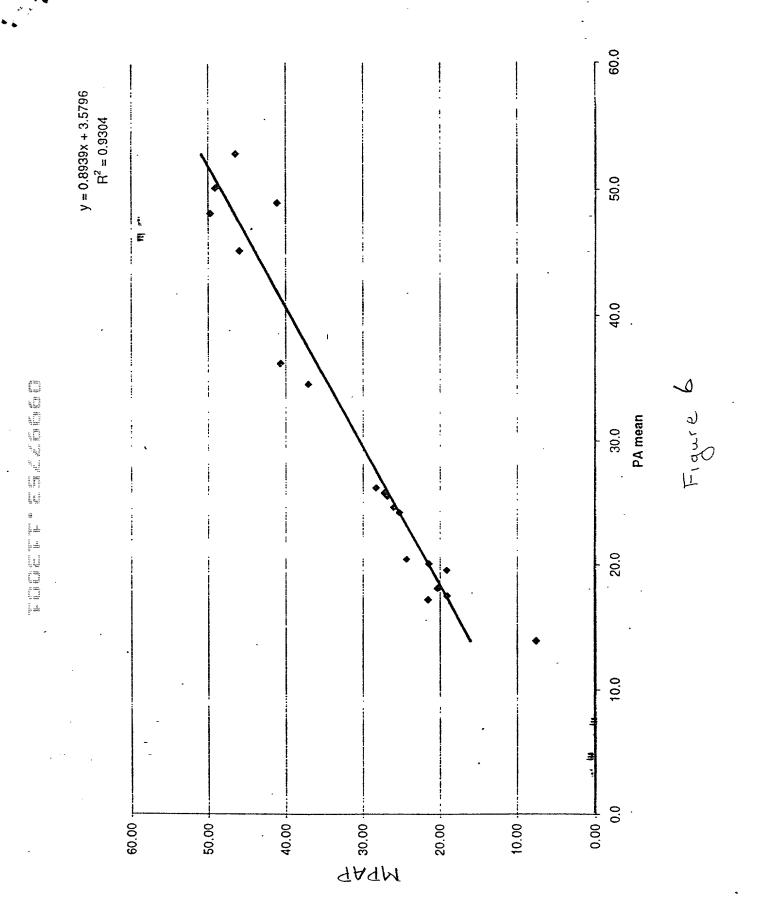
200 EGM Signals Sense Pressure and - 202 Ventrialar Systelic Pressure (VSP) Determine 204 as the ate ePAD Ventricular pressure pressure over time (dP/dt) the change in measurement _ when the 206 time between successive R waves Determine. (R-R Interval) from EGM Sign 208 Interval Dystolic. Time (STI) termine time from start of R wave to the time 64 at 210 = R-R Interval - STI) TT 212 MPAP R-R-Interval) X ePAD R-R Interval VSP-.Х. 214 and/or lerminate Cardiac Resynchronization Therapy Adjust, Initiate Therapy Including Based Figure

1





and the set of the set



.

<__.